AC-DC Power Supplies

XP Power

40 Watts

- 85 to 305VAC input
- Single outputs from 3.3 to 48VDC
- PCB mount
- Encapsulated & open frame
- ITE & household appliance approvals
- EN55035 immunity standard
- Class II
- Low cost
- 3 year warranty

The VCE40 is a series of open frame and encapsulated AC-DC single output power supplies designed for low cost ITE, industrial and domestic applications. The series provides two mechanical options including open frame and encapsulated PCB mount. With approvals to world-wide safety standards including ITE and Household, compliance with class B for conducted and radiated emissions, these class II isolation parts benefit system designers with easy integration into a wide range of applications.

VCE40: 3.46 × 1.50 × 1.12" (87.9 × 38.1 × 28.5 mm) VCE40-P: 3.35 × 1.38 × 1.09" (85.0 × 35.1 × 27.7 mm)

Models & Ratings

| Output Power | Output Voltage | Output Current | Model Number ⁽¹⁾ |
|--------------|----------------|----------------|-----------------------------|
| 30 W | 3.3 VDC | 9.10 A | VCE40US03 |
| 40 W | 5.0 VDC | 8.00 A | VCE40US05 |
| 40 W | 9.0 VDC | 4.44 A | VCE40US09 |
| 40 W | 12.0 VDC | 3.33 A | VCE40US12 |
| 40 W | 15.0 VDC | 2.66 A | VCE40US15 |
| 40 W | 24.0 VDC | 1.66 A | VCE40US24 |
| 40 W | 48.0 VDC | 0.82 A | VCE40US48 |

Notes

1. For Open Frame version add suffix -P to model number, e.g. VCE40US12-P.

| Summary | | | | | |
|-----------------------|--|---------|---------|-------|---|
| Characteristic | Minimum | Typical | Maximum | Units | Notes & Conditions |
| Input Voltage Range | 85 | | 305 | VAC | Derate output from 100% at 90 VAC to 90% at 85 VAC |
| No Load Input Power | | | 0.3 | W | |
| Efficiency | | 85 | | % | Model dependant |
| Operating Temperature | -25 | | +70 | °C | 3V3 & 5V models: derate output linearly from 100% at +45 °C to 45% at +70 °C. Other models: derate output linearly from 100% at 50 °C to 50% at 70 °C. |
| EMC | EN55032 Level B Conducted & Radiated, EN601000-3-2, EN61000-3-3, EN55024 | | | | |
| Safety Approvals | IEC62368-1, IEC60335-1, IEC60950-1, EN62368-1, EN60335-1, UL62368-1 | | | | |

| Input | | | | | |
|---------------------------|-------------------|--------------------|---------|-------|---|
| Characteristic | Minimum | Typical | Maximum | Units | Notes & Conditions |
| Input Voltage Range | 85 | | 305 | VAC | Derate from 100% at 90 VAC to 90% at 85 VAC |
| Input Frequency | 47 | | 63 | Hz | |
| Input Current - Full Load | | 0.7/0.4 | | A rms | At 115/230 VAC |
| No Load Input Power | | | 0.3 | W | |
| Inrush Current | | | 40 | A | At 230 VAC, cold start 25 °C |
| Earth Leakage Current | | | | | Class II construction no earth |
| Input Protection | Internal T1.0 A/3 | 00 VAC fuse fitted | in line | | |



Dimensions:

AC-DC Power Supplies



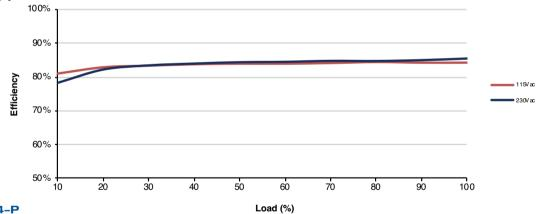
Output

| Characteristic | Minimum | Typical | Maximum | Units | Notes & Conditions |
|--------------------------|---------|---------|---------|----------|--|
| Output Voltage | 3.3 | | 48 | VDC | |
| Initial Set Accuracy | | | 1.5/1.0 | % | 1.5% for 3V3 & 5 V models, 1% for others at 50% load |
| Minimum Load | 0 | | | A | No minimum load required |
| Line Regulation | | | 1 | % | |
| Load Regulation | | | 2 | % | |
| Start Up Delay | | | 2 | S | |
| Start Up Rise Time | | | 35 | ms | |
| Hold Up Time | 8 | 14 | | ms | at full load and 115 VAC |
| Transient Response | | | 4 | % | Deviation, recovery within 1% in less than 500 μs for a 25% load change |
| Ripple & Noise | | | 100 | mV pk-pk | 3V3 & 5 V models, 20 MHz bandwidth |
| hipple & Noise | | | | % pk-pk | 9 to 48 V models, 20 MHz bandwidth |
| Overvoltage Protection | 115 | | 140 | % Vnom | 210% typical for 3V3 model, auto recovery |
| Overload Protection | 110 | | 190 | % | |
| Short Circuit Protection | | | | | Trip & Restart (hiccup mode) |
| Temperature Coefficient | | | 0.05 | %/°C | |

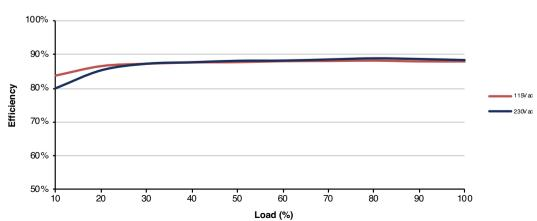
| General | | | | | |
|----------------------------|---------|-------------|---------|-------------------|--------------------------|
| Characteristic | Minimum | Typical | Maximum | Units | Notes & Conditions |
| Efficiency | | 85 | | % | Model Dependant |
| Isolation: Input to Output | 3000 | | | VAC | |
| Switching Frequency | 5 | | 65 | kHz | Varied with load |
| Power Density | | | 7.7 | W/in ³ | For '-P' version |
| Mean Time Between Failure | 550 | 600 | | kHrs | MIL-HDBK-217F, +25 °C GB |
| Weight | | 0.187 (85) | | lb (g) | Open frame versions (-P) |
| | | 0.419 (190) | | lb (g) | Encapsulated version |

Efficiency Graphs

VCE40US12-P



VCE40US24-P



www.xppower.com



Environmental

| Characteristic | Minimum | Typical | Maximum | Units | Notes & Conditions |
|-----------------------|---|---------|---------|-------|---|
| Operating Temperature | -25 | | +70 | °C | 3V3 & 5V models: derate output linearly from 100% at +45 °C to 45% at +70 °C. Other models: derate output linearly from 100% at 50 °C to 50% at 70 °C. |
| Storage Temperature | -40 | | +85 | °C | |
| Cooling | | | | | Convection-cooled |
| Humidity | | | 95 | %RH | Non-condensing |
| Operating Altitude | | | 5000 | m | |
| Shock | IEC68-2-27, 30 g, 11 ms half sine, 3 times in each of 6 axes | | | | |
| Vibration | IEC68-2-6, 2 g, 10 Hz to 500 kHz, 10 mins/cycle, 60 mins each cycle | | | | |

EMC: Emissions

| Phenomenon | Standard | Test Level | Criteria | Notes & Conditions |
|------------------|-------------|------------|----------|--------------------|
| Conducted | EN55032 | Class B | | |
| Radiated | EN55032 | Class B | | |
| Harmonic Current | EN61000-3-2 | | | Class A |
| Voltage Flicker | EN61000-3-3 | | | |

EMC: Immunity

| Phenomenon | Standard | Test Level | Criteria | Notes & Conditions |
|------------------------|--------------------------|--|----------|--------------------|
| ITE | EN55024 EN55035 | As Below | As Below | |
| ESD | EN61000-4-2 | ±6kV contact, ±8kV air discharge | А | |
| Radiated | EN61000-4-3 | 10 V/m | А | |
| EFT | EN61000-4-4 | 3 | А | |
| Surge | EN61000-4-5 | 2 | А | Line to Line |
| Conducted | EN61000-4-6 | 10 Vrms | А | |
| Magnetic Fields | EN61000-4-8 | 30 A/m | А | |
| | | 70% U _T (80.5 VAC) for 100 ms | А | |
| | EN61000-4-11 (115 VAC) | 40% U _T (46 VAC) for 200 ms | В | |
| | EN01000-4-11 (113 VAC) | <5% U _T (0 VAC) for 10 ms | А | |
| Dips and Interruptions | | <5% U ^T (0 VAC) for 5000 ms | В | |
| Dips and interruptions | | 70% U _T (161 VAC) for 100 ms | А | |
| | EN61000-4-11 (230 VAC) | 40% U _T (92 VAC) for 200 ms | А | |
| | LINU 1000-4-11 (230 VAC) | <5% U ⁺ (0 VAC) for 10 ms | A | |
| | | <5% U ⁺ (0 VAC) for 5000 ms | В | |

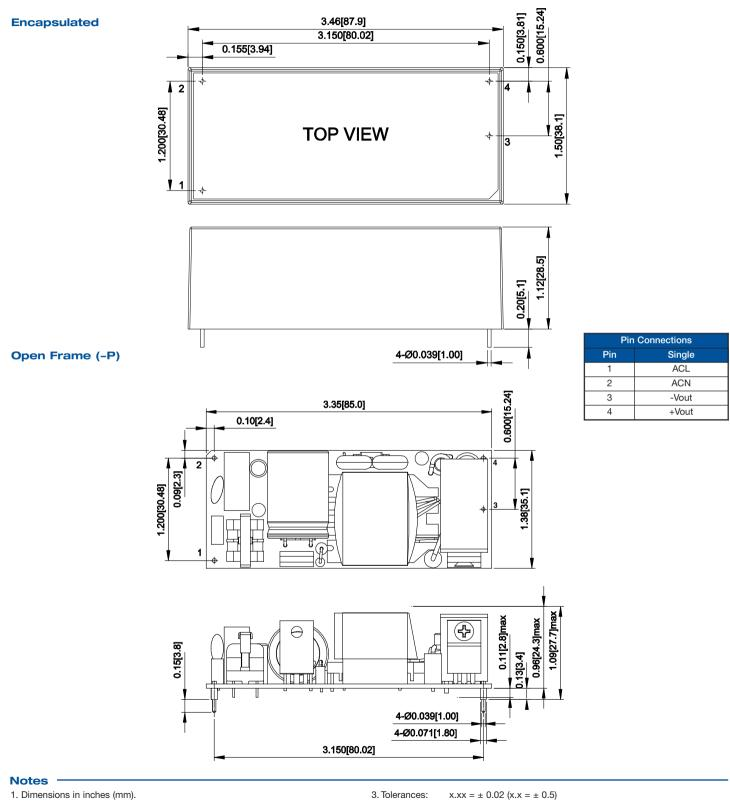
Safety Approvals

| Safety Agency | Safety Standard | Notes & Conditions |
|---------------|-----------------|--------------------|
| | IEC60950-1 | |
| СВ | IEC62368-1 | ITE |
| | IEC60335-1 | Household |
| UL | UL62368-1 | ITE |
| TUV | EN62368-1 | ITE |

AC-DC Power Supplies



Mechanical Details



1. Dimensions in inches (mm).

2. Weight: Open frame versions (-P): 0.187 lbs (85 g) Encapsulated: 0.419 lbs (190 g)

www.xppower.com

 $x.xxx = \pm 0.01$ (x.xx = ± 0.25)