# **VCE20** Series

## **AC-DC Power Supplies**



### 20 Watts

- 85 to 305VAC Input
- Single Outputs from 3.3 to 48VDC
- PCB Mount
- Encapsulated & Open Frame
- ITE & Household Appliance Approvals
- EN55035 Immunity Standard
- Class II
- Low Cost
- 3 Year Warranty



The VCE20 is a series of open frame and encapsulated AC-DC single output power supplies designed for low cost ITE, industrial and domestic applications. The series provides two mechanical options including open frame and encapsulated PCB mount. With approvals to world-wide safety standards including ITE and Household, compliance with class B for conducted and radiated emissions, these class II isolation parts benefit system designers with easy integration into a wide range of applications.

#### Dimensions:

VCE20:

 $2.60 \times 1.30 \times 0.92$ " (66.0 × 33.0 × 23.4 mm)

VCE20-P:

 $2.50 \times 1.20 \times 0.86$ " (63.5 x 30.5 x 21.8 mm)

### **Models & Ratings**

Output Power	Output Voltage	Output Current	Model Number
15 W	3.3 VDC	4.55 A	VCE20US03
20 W	5.0 VDC	4.00 A	VCE20US05
20 W	9.0 VDC	2.22 A	VCE20US09 <sup>(1)</sup>
20 W	12.0 VDC	1.67 A	VCE20US12 <sup>(1)</sup>
20 W	15.0 VDC	1.33 A	VCE20US15 <sup>(1)</sup>
20 W	24.0 VDC	0.83 A	VCE20US24 <sup>(1)</sup>
20 W	48.0 VDC	0.42 A	VCE20US48 <sup>(1)</sup>

### Notes

1. For Open Frame version add suffix -P to model number, e.g. VCE20US12-P.

## Summary

, , , , , , , , , , , , , , , , , , ,						
Characteristic	Minimum	Typical	Maximum	Units	Notes & Conditions	
Input Voltage Range	85		305	VAC	Derate output from 100% at 90 VAC to 90% at 85 VAC	
No Load Input Power			0.3	W		
Efficiency		85		%	Model dependant	
Operating Temperature	-25		+70	°C	3V3 & 5V models: derate output linearly from 100% at +45 °C to 45% at +70 °C.  Other models: derate output linearly from 100% at 50 °C to 50% at 70 °C.	
EMC	EN55032 Level	EN55032 Level B Conducted & Radiated, EN601000-3-2, EN61000-3-3, EN55024				
Safety Approvals	IEC62368-1, IEC	IEC62368-1, IEC60335-1, IEC60950-1, EN62368-1, EN60335-1, UL62368-1				

m	n	П	٠
ш	ν	u	ш

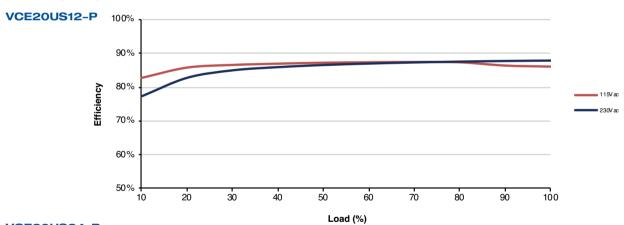
Characteristic	Minimum	Typical	Maximum	Units	Notes & Conditions
Input Voltage Range	85		305	VAC	Derate from 100% at 90 VAC to 90% at 85 VAC
Input Frequency	47		63	Hz	
Input Current - Full Load		0.35/0.22		A rms	At 115/230 VAC
No Load Input Power			0.3	W	
Inrush Current			40	А	At 230 VAC, cold start 25 °C
Earth Leakage Current					Class II construction no earth
Input Protection	Internal T1.0 A/3	Internal T1.0 A/300 VAC fuse fitted in line			



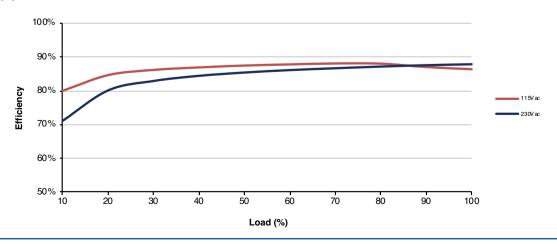
Output					
Characteristic	Minimum	Typical	Maximum	Units	Notes & Conditions
Output Voltage	3.3		48	VDC	
Initial Set Accuracy			1.5/1.0	%	1.5% for 3V3 & 5 V models, 1% for others at 50% load
Minimum Load	0			Α	No minimum load required
Line Regulation			1	%	
Load Regulation			1	70	
Start Up Delay			2	s	
Start Up Rise Time			35	ms	
Hold Up Time	8	14		ms	at full load and 115 VAC
Transient Response			4	%	Deviation, recovery within 1% in less than 500 µs for a 25% load change
Ripple & Noise			100	mV pk-pk	3V3 & 5 V models, 20 MHz bandwidth
Tupple & Noise			1	% pk-pk	9 to 48 V models, 20 MHz bandwidth
Overvoltage Protection	115		140	% Vnom	210% typical for 3V3 model, auto recovery
Overload Protection	110		190	%	
Short Circuit Protection					Trip & Restart (hiccup mode)
Temperature Coefficient			0.05	%/°C	

General					
Characteristic	Minimum	Typical	Maximum	Units	Notes & Conditions
Efficiency		85		%	Model Dependant
Isolation: Input to Output	3000			VAC	
Switching Frequency	5		65	kHz	Variable
Power Density			7.7	W/in³	For '-P' version
Mean Time Between Failure	550	600		kHrs	MIL-HDBK-217F, +25 °C GB
Weight		0.088 (40)		lb (g)	Open frame versions (-P)
		0.198 (90)		lb (g)	Encapsulated version

### **Efficiency Graphs**



### VCE20US24-P



# **VCE20 Series**





<b>Environ</b>	
Fnviron	mental

Characteristic	Minimum	Typical	Maximum	Units	Notes & Conditions
Operating Temperature	-25		+70	°C	3V3 & 5V models: derate output linearly from 100% at +45 °C to 45% at +70 °C.  Other models: derate output linearly from 100% at 50 °C to 50% at 70 °C.
Storage Temperature	-40		+85	°C	
Cooling					Convection-cooled
Humidity			95	%RH	Non-condensing
Operating Altitude			5000	m	
Shock	IEC68-2-27, 30 g	IEC68-2-27, 30 g, 11 ms half sine, 3 times in each of 6 axes			
Vibration	IEC68-2-6, 2 g,	EC68-2-6, 2 g, 10 Hz to 500 kHz, 10 mins/cycle, 60 mins each cycle			

## **EMC: Emissions**

Phenomenon	Standard	Test Level	Criteria	Notes & Conditions
Conducted	EN55032	Class B		If output is connected to a ground additional
Radiated	EN55032	Class B		external components will be required. Contact sales for details
Harmonic Current	EN61000-3-2			Class A
Voltage Flicker	EN61000-3-3			

## **EMC: Immunity**

Phenomenon	Standard	Test Level	Criteria	Notes & Conditions
ITE	EN55024 EN55035	As Below	As Below	
ESD	EN61000-4-2	±6kV contact, ±8kV air discharge	А	
Radiated	EN61000-4-3	10 V/m	Α	
EFT	EN61000-4-4	3	Α	
Surge	EN61000-4-5	2	Α	Line to Line
Conducted	EN61000-4-6	10 Vrms	Α	
Magnetic Fields	EN61000-4-8	30 A/m	Α	
	EN61000-4-11 (115 VAC)	70% U₁ (80.5 VAC) for 100 ms	Α	
		40% U₁ (46 VAC) for 200 ms	В	
		<5% U₁ (0 VAC) for 10 ms	Α	
Dips and Interruptions		<5% U₁ (0 VAC) for 5000 ms	В	
		70% U₁ (161 VAC) for 100 ms	Α	
	EN61000-4-11 (230 VAC)	40% U₁ (92 VAC) for 200 ms	А	
	LIVO 1000 - 11 (200 VAO)	<5% U₁ (0 VAC) for 10 ms	А	
		<5% U₁ (0 VAC) for 5000 ms	В	

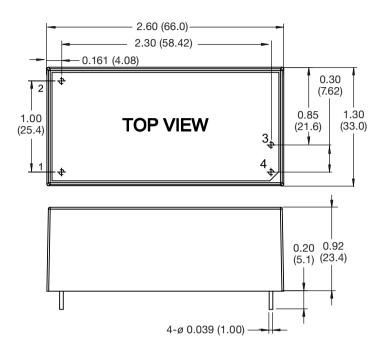
## Safety Approvals

Safety Agency	Safety Standard	Notes & Conditions	
	IEC60950-1	TT.	
СВ	IEC62368-1	ITE	
	IEC60335-1	Household	
UL	UL62368-1	ITE	
TUV	EN62368-1	ITE	

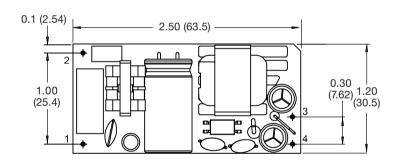


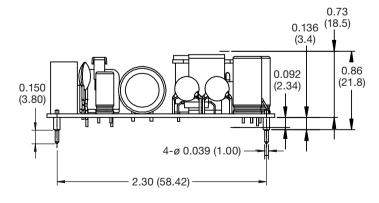
### **Mechanical Details**

### **Encapsulated**



### Open Frame (-P)





Pin Connections		
Pin	Single	
1	ACN	
2	ACL	
3	-Vout	
4	+Vout	

#### **Notes**

2. Weight: Open frame versions (-P): 0.088 lbs (40 g) Encapsulated: 0.198 lbs (90 g) 3. Tolerances:

 $x.xx = \pm 0.02 (x.x = \pm 0.5)$  $x.xxx = \pm 0.01 (x.xx = \pm 0.25)$ 

<sup>1.</sup> Dimensions in inches (mm).